

Udittmer

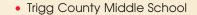
Front cover photo

- American Culinary Federation
- St. Augustine, Florida
- Dixon & Associates Architect
- DiMare Construction Company Contractor



- Community School at Lake Nona
- Orlando, Florida
- Schenkel Shultz Architect
- Centex Rooney Construction Co. Contractor





- Cadiz, Kentucky
- W.M.B. Inc. Architect
- Alliance Corporation
 Contractor



- Marriott Orlando World Center
- Orlando, Florida
- Hansen Lind Meyer, Inc.
 Architect
- Centex Rooney Contruction Co., Inc.
 - Contractor
- Orlando Regional Medical Center
- Orlando, Florida
- Rogers, Lovelock & Fritz, Inc. Architect
- Trafalgar House Construction Contractor

- Wayne County Municiple Courts Building
- Wooster, Ohio
- Hanahan/Strollo & Assiciates, Inc. Architect
- Bogner Construction Company Contractor



- American Culinary Federation
- St. Augustine, Florida
- Dixon & Associates Architect
- DiMare Construction Company Contractor





- Imperial Estates Elementary
- Titusville, Florida
- Harvard, Jolly, Clees, Toppe Architect
- Ivey's Construction, Inc. Contractor




- Titusville High School
- Titusville, Florida
- The Haskell Company Architect
- G. H. Johnson Construction Co. Contractor

Udittmer

- Fleet Management
- Clearwater, Florida
- Pinellas County Architect
- Grosz & Stamper Construction Contractor



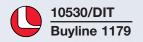
- The Celebration School
- Celebration, Florida
- Schenkel Shultz Architect
- Centex Rooney Const. Co. Contractor



- Celebration Service Center
- Celebration, Florida
- Wakefield/Beasley & Associates Architect
- Kelsey Construction, Inc. Contractor



- Trinity Preparatory School
- Winter Park, Florida
- Hunton Brady Pryor Maso Architects Architect
- Welbro Contractors, Inc. Contractor



• Gran Park 200

- Orlando, Florida
- HuntonBrady Architects Architect
- Brassfield & Gorrie, L.L.C. Contractor

DITT-DECK Extruded Aluminum
Walkway Covers enhance school, hospital
and other institutional architecture while
being totally maintenance free. The
internal drainage system contributes to
the uncluttered beauty of our carefully
designed and engineered system. Our
in-house chromate conversion coating
facility, electrostatic paint-line and ovens
offer you considerable finish options on
your project.



- Veranda Park at Metro West
- Orlando, Florida
- Dittmer Architectural Aluminum Design
- Skanska USA Building, Inc. Contractor



ditt-deck

Specifications

General: Aluminum Walkway Cover or Canopy shall be entirely of anodized aluminum extrusions. Understructure shall consist of heli-arc welded one-piece rigid bents and the deck of interlocking anodized aluminum extrusions, as manufactured by Dittmer Architectural Aluminum, 1006 Shepard Road, Winter Springs, Florida 32708. The structure shall be capable of sustaining severe icing, hail, hurricane winds and being walked upon.

Materials: All sections shall be 6063 alloy heat-treated to a T-6 temper. Deck screws shall be type 18-8 stainless steel, sealed with neoprene "O" ring beneath stainless steel; trim rivets may be aluminum. A dip-coat of clear acrylic enamel shall insulate column ends from electrolytic reaction with grout. Grout shall be 3:1 Portland cement to masonry sand, 2000# compressive strength.

Internal Drainage: Water flow is directed from deck to beams and columns, as indicated by the drawings, for discharge out "weepholes" at ground level.

Bent Construction: Anodized beams and columns shall be heli-arc welded into rigid, one-piece units in the manufacturer's plant. Column ends shall be pierced to "key" grout to bent for maximum uplift protection.

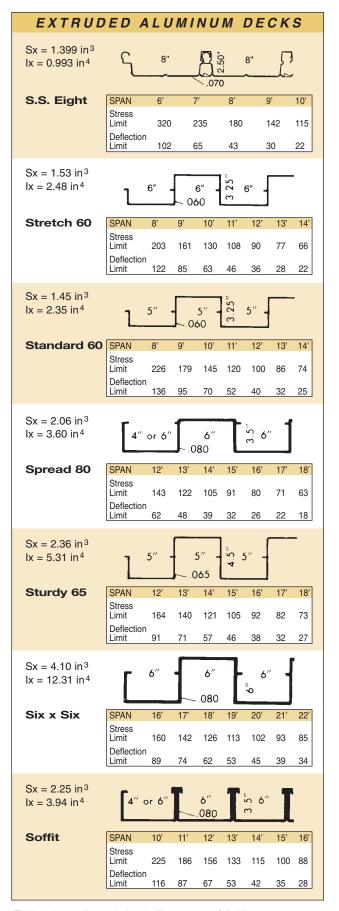
Roof Deck: Extruded, self-flashing deck sections interlock into a composite unit, spanning double-bays for superior loading. Deck shall be staked into a camber sufficient to off-set deadload deflection and to cause positive drainage on spans over 15'-0". Staking shall consist of an abrupt local deformation of deck-lock metal, each stake having a shear value in excess of 350# and shall occur as detailed.

Finish: STANDARD FINISH shall be satin anodized 204-RI, per Aluminum Association Specification AA-M-10C-22A-21, HARDCOAT bronze, amber or black color anodizing shall be per AA-M-10C-22A-42 on KB-45 controlled billet, color to selected. PAINTED FINISH shall consist of baked acrylic enamel, for maximum chalk and fade resistance, over chromate conversion pretreatment on deck and fascia. Bents, after solvent cleaning, shall receive one coat of vinyl wash-etch primer (Mil. #125-880) and a 1 mil. minimum coating of exterior grade, two-part, polyurethane for maximum abrasion resistance and maintain-ability.

Dimensions: contractor shall field-confirm bent location, dimensions and elevations as shown on shop drawings prior to fabrication by Dittmer.

Erection: Sleeves (styrofoam block-outs) shall be furnished by Dittmer and set by General Contractor. Dittmer, or authorized installer, shall be scheduled to erect after all adjacent roofing and masonry have been completed. Concrete footings, anchor bolts and/or flashing, where required, shall be by others. Bents shall be carefully aligned prior to grouting; downspout column interiors shall be grouted to lower edge of "weephole"; deflectors shall be installed after grouting. All deck ends at beam joints shall be capped as detailed. Butt and miter joints shall be executed in a workman like manner.

Approval: Written approval of the architect must be obtained 10 days prior to bid opening. Interested manufacturers must furnish full details of proposed product, engineering calculations on all sections involved, physical samples of all shaped, and a list of installations similar in size and design.




Tables show allowable loads (lbs. per sq. ft.) All extrusions are 6063-T6. Safety factor of 2.1 Yield: 31,000 psi. Figures based on breaking deck at alternate bends.

10530/DIT HELI-ARC WELDED BENTS Buyline 1179 COLUMNS Sx = 13.04 Sx = 22.14Sx = 7.66Sx = 12.571x = 31.751x = 52.141x = 110.731x = 56.60Sx = 4.48Sx = 8.21.125 .188 .188 .188 Sx = 1.83 Sx = 2.561x = 13.841x = 24.63.190 .300 1x = 4.55.125 .188 1x = 3.71.150 125 4×4 6x4 6x6 8x4 6x8 5x9 10x6 BEAMS Sx = 8.03Sx = 13.04Sx = 9.94Sx = 14.781x = 33.6 ..125 1x = 52.141x = 44.73Sx = 4.881x = 73.89Sx = 7.821x = 15.09.188 .188 .188 Sx = 3.15 1x = 23.48Sx = 1.8 1x = 3.7 .125 .125 .190 250 1x = 6.37.188 .190 150 6x6 6x8 6x10 4 x 3 4×4 6x4 8x4 5x9 **U BENT DECK WIDTH** 8' 22' 24' 6 10' 12' 14' 16 18 20 Model BM./COL. 4x3/4x3 3.565 2,680 2,110 1 5.134 2 6x4/4x4 10,338 7,384 5,680 4,544 3,725 3,104 2,587 2,192 3 6x4/6x4 12,950 9,250 5,692 3,888 3,240 2,746 2,367 7,115 4,666 4 8x4/4x4 14,589 10,727 8,513 6,978 5,815 4,928 4,248 3,694 3.212 2,818 5 8x4/6x4 17,506 12,872 10,135 8,108 6,922 5,867 5,058 4,323 3,726 3,240 6 8x4/8x4 20,657 15,189 11,960 9,724 8,103 6,867 5,920 5,148 4,477 3,927 7 6x6/6x6 16,330 13,090 11.050 9.640 8.590 7.760 7.100 6.560 8 8x6/6x6 21,616 16,830 13,991 11,976 10,565 9,503 8,653 7,939 7,386 6,927 9 8x6/8x6 28,492 22,950 19,405 16,915 15,070 13,600 12,461 11,424 10,591 9,885 10 9x5/9x5 23,518 19,100 14,080 11,500 5,977 9.000 7.300 6.100 1110x6/10x6 33,520 13,440 12,460 27,000 22,830 19,900 17,730 16,000 14,660 11,630 L BENT 4x3/4x3 3.899 2.954 2.308 1 2 6x4/4x4 8,340 6,318 4,936 3,785 3,004 2,612 2,375 2,262 3 6x4/6x4 9,258 7,014 5,480 4,246 3.397 2,954 2,685 2,558 2,436 4 8x4/4x4 12.855 9.739 7.609 6.136 4.989 4.123 3.465 2.962 2.533 2.220 5 8x4/6x4 14,194 10,753 8,401 6,830 5,553 4,589 3,856 3,296 2,841 2,470 6 5,415 3,889 2,915 8x4/8x4 16,749 12,689 9,913 8,059 6,553 4,550 3,352 7 6x6/6x6 15,730 11,780 9,440 7,900 6,800 5,970 5,330 4,820 8 8x6/6x6 21,734 16,949 14,050 12,104 10,693 9,503 8,432 7,573 9 8x6/8x6 25,236 19.005 15,291 12.825 11,050 9.732 8.695 7.862 24,235 4,350 10 5x9/9x5 15,800 10,940 8,700 7,000 6,000 4,900 1110x6/10x6 29,690 22,360 17,990 15,090 13,000 11,450 10,230 9,250 TT BENT 7' 8' 10' DIM.A 4' 6' 11' 12' 14' 15' 16' 1' 1' 1.5' 2' 2' 3' 3' 4' DIM.B 2.5' 3.5 4x3/4x3 11,918 8,277 6,323 4,800 3,952 3,239 2,699 1 2 6x4/4x4 25,581 18,272 14,055 11,244 9,216 7,680 6,508 5,610 4,921 4,394 3 6x4/6x4 26,456 18,897 14,536 11,629 9,532 7,943 6,731 5,803 5,089 4,544 4 8x4/4x4 33,443 25,591 19,363 16,002 13,795 12,317 11,300 10,561 9,963 9,489 5 13,649 12,522 11,703 10,514 8x4/6x4 37,059 27,249 21.456 17,732 15.286 11.040 6 8x4/8x4 43,729 32,154 23,318 20,924 18,038 16,105 14,776 13,809 13,027 12,407 7 6x6/6x6 24,500 24,530 20,520 17,790 17,710 15,695 14,150 14,050 8 8x6/6x6 32,606 32,801 26,940 23,094 23,018 20,255 18,105 18.139 35,470 9 8x6/8x6 42,432 42,262 30,804 30,498 27,058 24,403 24,114 10 5x9/9x5 35,300 25,800 20,810 16,235 13,050 49.920 28,710 10x6/10x6 49,720 41,730 36,240 35.880 31,835 28,370 11 T BENT DIM.A 5' 6' 9' 10' 12' 13' 15' 16' 18' 20' DIM.B 1' 2' 1' 2' 2' 3' 3' 4' 4' 4' 1 4x3/4x3 5,979 4,983 3.691 2,977 2,481 2,130 10,336 7,656 4,039 3.339 3.092 2.863 2 6x4/4x4 12,403 6,174 5,145 3,606 3 6x4/6x4 14,031 6.985 5.821 3.853 3,303 11,692 8,661 4,660 4.161 3.567 6,046 5,183 4 8x4/4x4 21,031 17,518 12,976 10,465 8,720 7,638 6,820 5,598 5 8x4/6x4 22,855 7,986 6,612 19.046 14.108 11.377 9.481 7.130 6.122 5.669 6 8x4/8x4 26,968 22,473 16,647 11,188 9,423 7,802 7,224 6,689 13,425 8,413 7 6x6/6x6 17,140 14,380 12,040 8,920 7,520 6,860 6,300 10,110 8,170 8 8x6/6x6 25,738 21,564 17,935 15,028 13,209 12,155 11,211 10,196 9,350 9 8x6/8x6 28,241 23,655 19,826 16,630 14,671 13,434 12,342 11,254 10,336 13,500 10 5x9/9x5 23,600 15,700 10,560 7,700 7,550 6,355 5,472 11 10x6/10x6 33,225 27,830 23,325 19,565 17,260 15,805 14,520 13,240 12,160

^{*} Load values are for general quidelines only.



Welded Extruded Aluminum Walkway Covers



Call for our nearest representative 800.822.1755 or Sweet's Buyline 800.633.1180



Owned and operated by Walt Dittmer, Jr., since incorporating in 1963.

1006 Shepard Road, Winter Springs, FL 32708 407.699.1755 • FAX 407.695.4430 • 800.822.1755